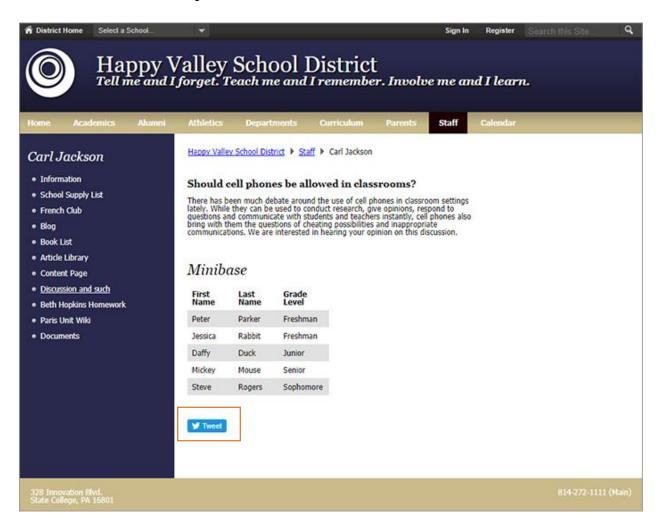
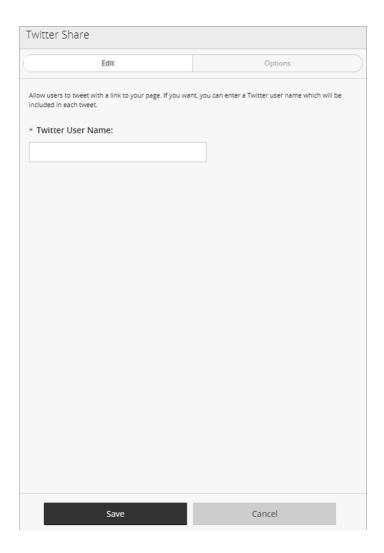
Twitter Share App User Guide

The Twitter app allows visitors to tweet a link to your page on Twitter. Post an overview of important announcements on your site and use the app to tweet a link to the page. Gain more exposure to your webpage and share your information via social media with a simple click!



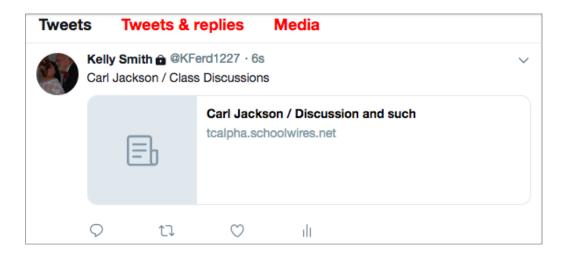
Add the Twitter Share app

Drag the Twitter app onto your page.

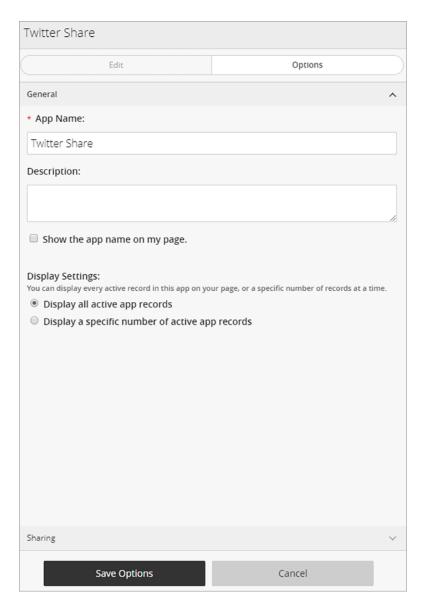


- 1. Enter the Twitter User Name you want to include with each tweet.
- 2. Select Save.

How it looks on Twitter



Set additional options



- 1. Select Options.
- 2. Enter the *App Name* to use as the title.
- 3. Enter the *Description*.
- 4. Select *Show the app name on my page* to display the updated app name.
- 5. Choose the *Display Settings* for the number of posts to list.